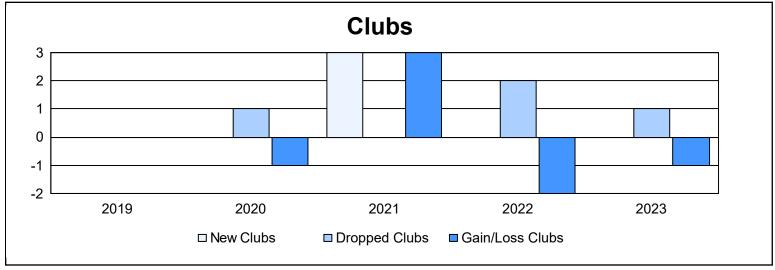
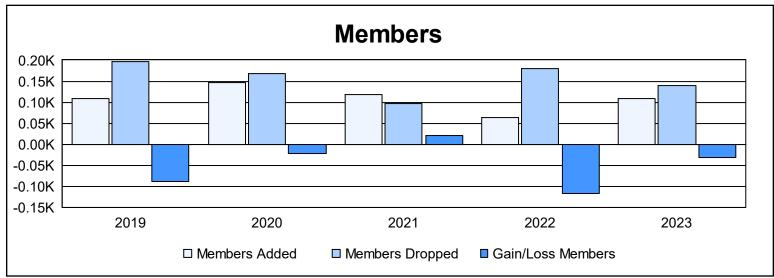
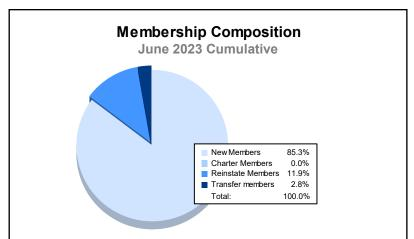
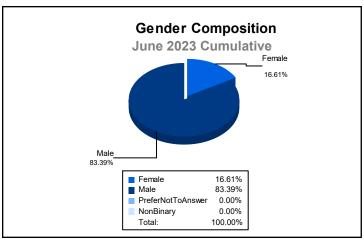
District 110BN As of June 2023 Cumulative

Year	New Clubs	Dropped Clubs	Gain/ Loss Clubs	New Members	Charter Members	Reinstate Members	Transfer Members	Total Member Added	Total Members Dropped	Gain/ Loss Members
2018-2019	0	0	0	86	0	3	19	108	197	-89
2019-2020	0	1	-1	109	1	23	13	146	169	-23
2020-2021	3	0	3	45	61	5	7	118	97	21
2021-2022	0	2	-2	50	0	7	6	63	180	-117
2022-2023	0	1	-1	93	0	13	3	109	140	-31
Average	1	1	0	77	12	10	10	109	157	-48









MBR0065 Page 2 of 2 2/9/2024 1:26:20PM